



# **GENERATING SET GE 120 PSX**

The images are for reference



POWER RATINGS	
* Stand-By three-phase power (LTP)	114 kVA (91.2 kW) / 400 V / 164.5 A
* PRP three-phase power	104 kVA (83.2 kW) / 400 V / 150 A
* COP power	/
Frequency	50 Hz
Cos φ	0.8

<sup>\*</sup> Output powers according to ISO 8528-1

#### **FEATURES**

- Bunded base suitable to contain any liquids leakage from engine avoiding environmental pollution
- · Oil drain pump
- · Fuel pre-filter with water separator
- · Large doors for better and easy maintenance (air, oil, fuel filters replacement)
- · Single point lifting eye
- Control panel with digital control unit available with automatic or manual version
- · Meets EC directives for noise and safety







power





Valid declared powers up to the followings environmental conditions: temperature 25°C, altitude 100 meters above sea level)

LTP power: stand-by power: Maximum available power for use with variable loads for a yearly number of hours limited at 500 h. No overload is admitted.

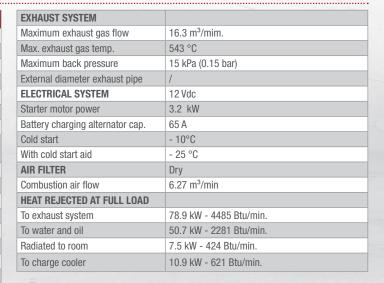
**PRP power:** continue power with variable loads. Maximum power for use with variable loads for a yearly illimited nubers of hours.

**COP power**: continuous power with constant load. Maximum power for use with constant loads for a yearly unlimited numbers of hours.

### ENGINE 1500 RPM

4 STROKE, DIRECT INJECTION, TURBOCHARGED	
Model	PERKINS 1104C-44TAG2
Cylinders / Displacement	4 / 4400 cm <sup>3</sup> (4.4 lt.)
Bore / Stroke	105 / 127 (mm)
Compression ratio	18.3 : 1
* Stand-By net power	99.5 kW (135 hp)
* PRP net power	90.1 kW (122 hp )
* COP net power	/
BMEP (Brake Mean Effective Pressure : LTP - PRP)	1873 kPa - 1702 kPa
Speed governor type	Electronic
FUEL CONSUMPTION	
110 % (Stand-by power)	205 g/kWh - 24.9 lt./h
100 % to PRP	205 g/kWh - 22.6 lt./h
75 % to PRP	207 g/kWh - 17.1 lt./h
50 % to PRP	204 g/kWh - 11.2 lt./h
COOLING SYSTEM	
Total system cap only engine	12.6 lt - 7 lt.
Fan air flow	165.6 m³/min.
LUBRICATION SYSTEM	
Total oil system capacity	\
Oil capacity in sump	8 lt ÷ 5.5 lt
Oil consumption at full load	< 0.034 lt./h

<sup>\*</sup> Potenze dichiarate in accordo a ISO 3046-1





### **A**LTERNATOR

SYNCHRONOUS, THREE-PHASE,	SELF-EXCITED, SELF-REGULATED, BRUSHLESS
Continuos power	105 kVA
Stand-by power	116 kVA
Three phase voltage	380 - 415 Vac
Frequency	50 Hz
Cos φ	0.8
Model A.V.R.	MARK V
Voltage regulation acc.	± 0.5 %
Sustained short circuit current	3 In
Transient dip (100% load)	< 20 %
Recovery time	< 0.3 sec
Efficiency at 100% load	91.8 % (400V - Cos φ 0.8)
Insulation	Class H
Connection - Terminals	Star - N°12
Electromagnetic compatibility ( R.F.I. suppr.)	EN 55011
Waveform distorsion - THD	< 2 %
Thelephone interference - THF	< 2 %

REATTANZE (100 kVA - 400V)	
Direct axis synchronuos - Xd	275 %
Direct axis transient - X'd	21 %
Subdirect axis transient - X"d	9.9 %
Quadrature axis synchronuos - Xq	150 %
Quadr. axis subtransient - X"q	10.9 %
Negative sequence - X2	10.4 %
Zero sequence - X0	2.2 %
TIME CONSTANTS	
Transient - T'd	0.078 sec
Subtransient - T"d	0.006sec
Open circuit - T'do	0.95 sec
Armature - Ta	0.006 sec
Short-circuit ratio Kcc	0.4
Cooling air flow	0.31 m <sup>3</sup> /sec.
Coupling   Bearing	Direct SAE 3 -11 ½ - N°1

### GENERAL SPECIFICATIONS

Fuel tank capacity	230 lt.
Running time (75% to PRP)	13.5 h
Starter battery	12 Vdc -100Ah
IP protection degree	IP 44

* Measured acoustic power LwA (pressure LpA)	92 dB(A) (67 dB(A) @ 7m)
* Guaranteed acoustic power LwA (pressure LpA)	94 dB(A) (69 dB(A) @ 7m)
Performance class (ISO 8528)	G3

<sup>\*</sup> Acoustic power according to European Directive 2000/14/CE

### CONTROL PANEL

- Controller AMF 25
- Controller supply switch
- Siren
- Emergency stop buttom
- TCM 35 remote control plug
- Four pole circuit breaker
- PAC (ATS) plug Automatic control panel only
- Battery charger Automatic control panel only
- Earth terminal (PE)

AMF25 CONTROLLER CHARACTERISTICS	
Operating mode	OFF - MAN AUTO - TEST
Display	Graphic back-light LCD display 128x64 pixels
LEDs	Gen-set voltage OK Gen-set failure GCB ON (only for Automatic transfer unit) Mains voltage OK (only for Automatic transfer unit) Mains failure (only for Automatic transfer unit) MCB ON (only for Automatic transfer unit)
Buttons	<ul> <li>START button</li> <li>STOP button</li> <li>FAULT RESET button</li> <li>RESET HORN button</li> <li>MODE selection button</li> <li>Pulsante chiusura/apertura GCB button</li> <li>Pulsante chiusura/apertura MCB button</li> <li>N° 4 buttons for controller programming</li> </ul>
Generator Measures	<ul> <li>Voltage: L1-L2 / L2-L3 / L3-L1 - N-L1/N-L2/N-L3</li> <li>Current: I1 - I2 - I3</li> <li>Powers: kVA - kW - kVAR (totali e per fase)</li> <li>Energy: kVAh - kWh - kVARh</li> <li>Cos φ (medium and per phase)</li> <li>Frequency</li> </ul>
Engine Measures	Water temperature     Oil pressure     Fuel level     Rpm meter     Battery voltage     Maintance     Hours meter     Starts number
Generator Protections	Overload     Overcurrent     Short circuit     Over-Udervoltage     Over-Uderfrequency     Voltage asymmetry     Unbalanced current     Phase sequence
Engine Protections	Overspeed High water temperature warning Low oil pressure warning Low fuel level warning Over-Uder battery voltage Battery charge alternator failure Start failure Stop failure Emergency stop Low water level shudown (option)

AMF functins (Automatic control panel only)	Measure mains voltage: L1-L2 / L2-L3 / L3-L1 - N-L1/N-L2/N-L3     Measure mains frequency     Three phase detection     Over-Under mains voltage     Over-Under mains frequency     Voltage asymmetry     Phase sequence     Dual mutual stand-by application
Features	Event log and alarms     2 tests run scheduler (Automatic test or scheduled starts)     Engine idle management (Idle)     Remote Start and Stop     Pre-heating     2 selectable languages (other languages available)     Setpoints adjustable via controller buttons or PC     Direct connection to engines with ECU via Can bus J1939     Configurable inputs and outputs (only via PC)     IP65 protection     Operation temperature: -20°C / +70°C
Communication	RTU Modbus (optional board with RS232 & RS485 outputs is needed) TCP/IP Modbus (optional Ethernet board with RJ45 output is needed) SNMP Modbus (optional Ethernet board with RJ45 output is needed) Internet (optional Ethernet board optional is needed) GSM/GPRS (integrated Modem board optional is needed) for Gen-set remote control via SMS or internet

CONTROL PANEL VERSION WITH OUTPUT SOCKETS	
SOCKETS	1x 400V 125A 3P+T CEE
Each socket is protect by own	1x 400V 63A 3P+T CEE
automatic switch.	1x 400V 32A 3P+T CEE
Circuit breaker for 125A and 63A	1x 400V 16A 3P+T CEE
sockets.	1x 230V 16A 2P+T CEE
GFI and circuit breaker 30mA for	1x 230V 16A 2P+T SCHUKO
32A and 16A socket.	





## **WEIGHT - DIMENSIONS AND ACCESSORIES**





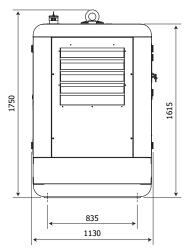
DRY WEIGHT MACHINE:

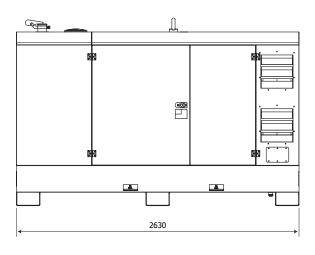
• 1720 Kg

Generating set pictured may include optional accessories.



#### DIMENSIONS DRAW







#### **OPTIONS ON REQUEST**

- · Automatic transfer switch unit (ATS) PAC 111M
- Remote control TCM35
- · Earthing kit



#### **VERSIONS ON REQUEST**

- · Version with manual control panel 6 output sockets EC and SCHUKO (see Control board with output sockets section)
- · Manual digital control panel (without sockets)



#### **FACTORY INSTALLATION OPTIONS**

- · Engine water heater WH
- Spark arrestor
- Tank 350I
- 3-way valve fuel system with quick connection for external fuel tank supply
- · Main battery switch
- · Low level water sensor
- PMG permanent magnet alternator excitation
- Electronic leakage relay
- Isometer
- · Volt adjustable from control panel
- Plug-in board with RS232 & RS485 output for RTU Modbus protocol
- Ethernet plug-in board with RJ45 output for TCP/ IP Modbus protocol - SNMP Modbus - Internet
- Plug-in board with integrated GSM/GPRS Modem for Gen-set remote control via SMS or Internet

#### GENERAL INFORMATION

#### **COMPLIANCE GENERATING SETS WITH EC DIRECTIVES AND STANDARDS**

2006/42 / EC (Machines Directive)

2014/35 / EU (Low Voltage Directive)

2014/30 / EU (EMC Directive)

2000/14 / EC (Directive Acoustic Emission for machines for use outdoors)

ISO 8528 (Reciprocating internal combustion engine driven alternating current generating sets )



ISO 9001:2008 - Cert. 0192

#### WARRANTY

All devices are covered by the manufacturer's warranty.

